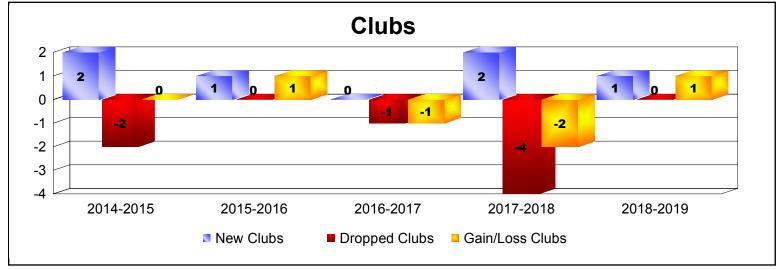
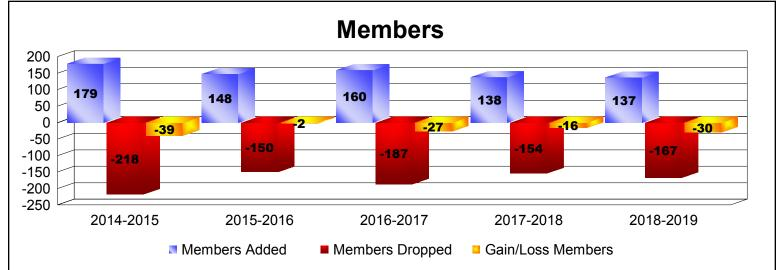
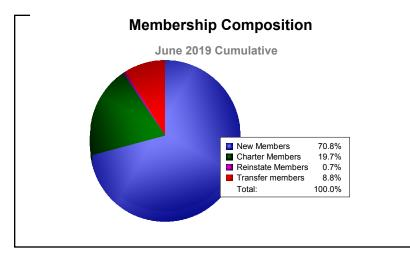
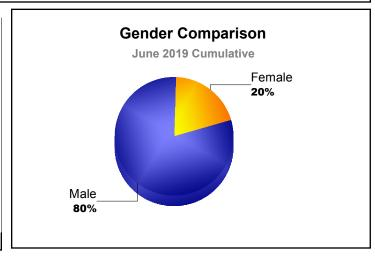
District 1110N As of June 2019 Cumulative

Year	New Clubs	Dropped Clubs	Gain/ Loss Clubs	New Members	Charter Members	Reinstate Members	Transfer Members	Total Member Added	Total Members Dropped	Gain/ Loss Members
2014-2015	2	-2	0	123	44	3	9	179	-218	-39
2015-2016	1	0	1	107	23	0	18	148	-150	-2
2016-2017	0	-1	-1	130	0	1	29	160	-187	-27
2017-2018	2	-4	-2	72	47	2	17	138	-154	-16
2018-2019	1	0	1	97	27	1	12	137	-167	-30
Average	1	-1	0	106	28	1	17	152	-175	-23









MBR0065 Page 1 of 1 10/3/2019 3:08:21PM